Jack Venrick


From: "Jack Venrick" <jacksranch@skynetbb.com>

To: <jacksranch@skynetbb.com>
Sent: Friday, June 27, 2008 1:06 PM

Subject: Dr. Willie Soon's Presentation at Good Neighbor Law Forum March 15, 2008 Debunking Gore's Political Junk Science Re. CO2

(NOTE - 2MB Email size)

To: Washington State Senate, House, Supreme Court, King County Council, Association of Washington Cities, King County Ag, DDES, DOE, Senators Cantwell & Murray, Representative Representative Reichert, Property Rights Movement, Freedom Foundations, Media, Friends



It's The Sun Stupid Not CO2

The following presentation was given by Dr. Willie Soon's before the Good Neighbor Law Forum March 15, 2008.


He has kindly given his permission to use his presentation slides in this email with the following caveat.

The explanation of each slide is strictly from my notes and interpretation of the presentation.

Roni Sylvester of www.goodneighborlaw.com who sponsored the **Cheyenne Good Neighbor Forum** has also given her permission.

Please note: You may review and order the 3 DVD pack which includes Dr. Willie Soon's talk at at the following site.


http://www.goodneighborlaw.com/Forum_GN/2008Forum/4-15DVDs.htm



Dr. Soon is an astrophysicist at the Solar and Stellar Physics Division of the Harvard Smithsonian Center for Astrophysics pointing out the truth.

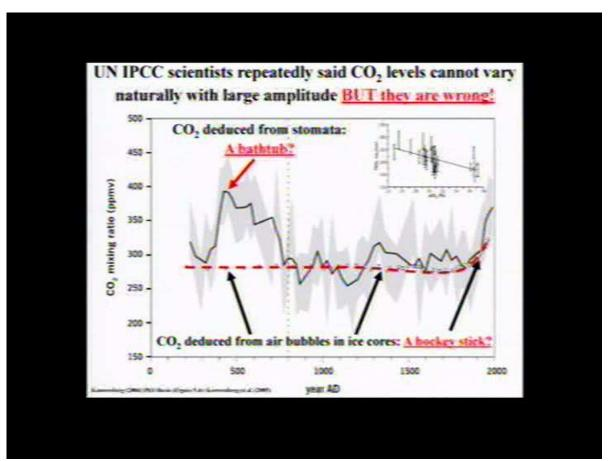
Global Warming 101: Al Gore's CO₂ Theory Willie Scon (vanillen@earthlink.net) • Popular claims of a 2000-year CO₂ hockey stick and the present CO₂ level of 380 ppm never been seen since at least the past 650,000 years can be shown to be false. • The level of atmospheric CO₂ is controlled by temperature and other biological and chemical variables not the other way around.

Al Gore's unscientific opinion in red, Dr. Soon's scientific findings in black



Dr. Soon says air bubbles analyzed in ice cores are very dirty and not a good source to use for global climate theory.

He suggests trees are a better recorder source of CO2. Please see following chart.

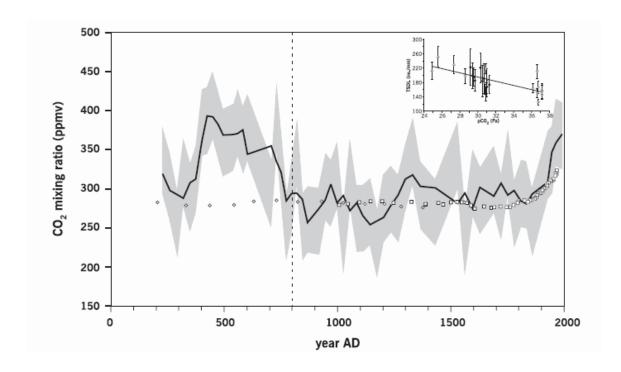


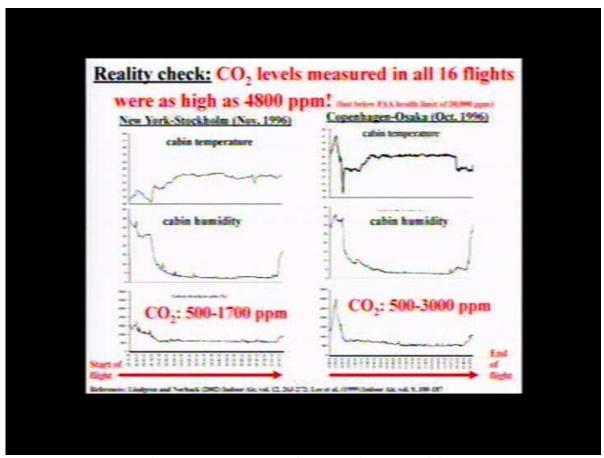
CO2 analyzed from stomata (microscopic pores found on the under side of leaves)

show CO2 is highly variable with a best fit of a bathtub shape or U shape vs. the UN IPCC model of a hockey stick shape.

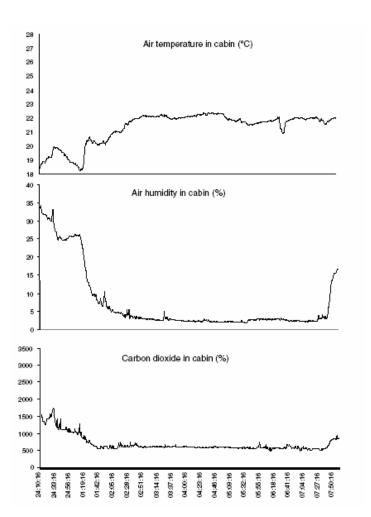
Notice the IPCC model shows no variability of CO2 over the last 1800 to 1900 years vs.

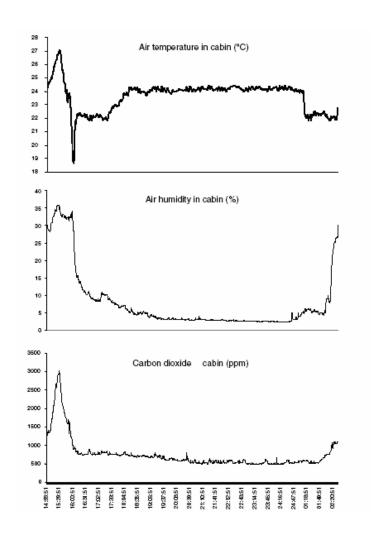
CO2 is found highly variable over the last 2000 years using the under side of of leaves as a source.



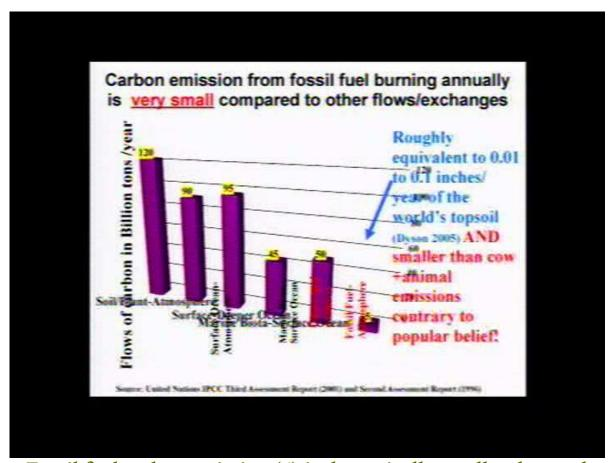


CO2 measured in our own airplane cabins and living rooms is much higher than the levels of concern in our outdoor environment, e.g. 380 ppm










Fossil fuel carbon emission (5) is dramatically smaller than carbon emissions emissions from animals (50), oceans, soils -plants (130)



Plants thrive on CO2 with optimal levels far exceeding today's levels.

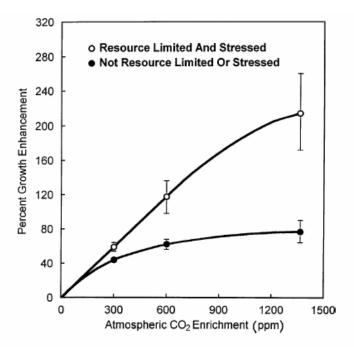


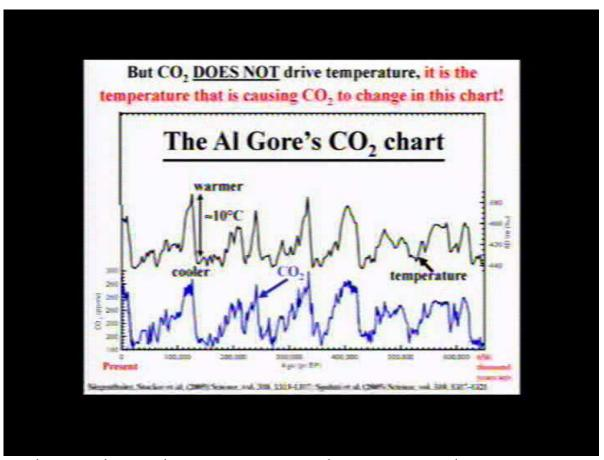
Fig. 13. Summary data from 279 published experiments in which plants of all types were grown under paired stressed and unstressed conditions (Idso & Idso 1994). There were 208, 50, and 21 sets of data at 300, 600, and an average of about 1350 ppm CO₂, respectively. The plant mixture in the 279 studies was slightly biased toward plant types that respond less to CO₂ fertilization than does the actual global mixture and therefore underestimates the expected global response. CO₂ enrichment also allows plants to grow in drier regions, further increasing the expected global response

Of CO₂, Frisbees and flatulence:

"As the Court correctly points out, 'all airborne compounds of whatever stripe,' ante, at 26, would qualify as 'physical, chemical, ... substance[s] or matter which [are] emitted into or otherwise ente[r] the ambient air,' 42 U. S. C. §7602(g). It follows that everything airborne, from Frisbees to flatulence, qualifies as an 'air pollutant.' This reading of the statute defies common sense."

- p. 10 of Justice Scalia's dissenting opinion (April 2, 2007)

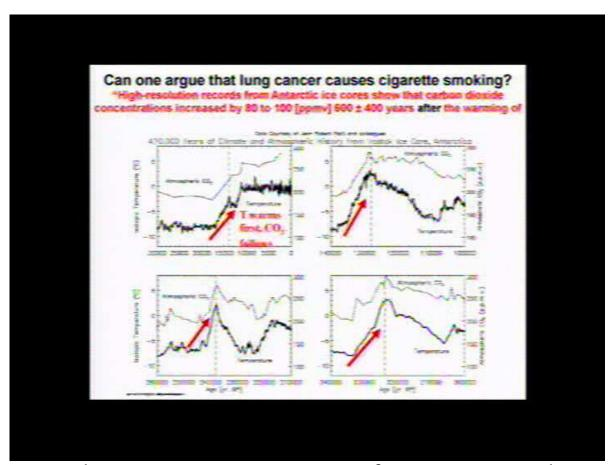
Justice Scalia's dissenting opinion.



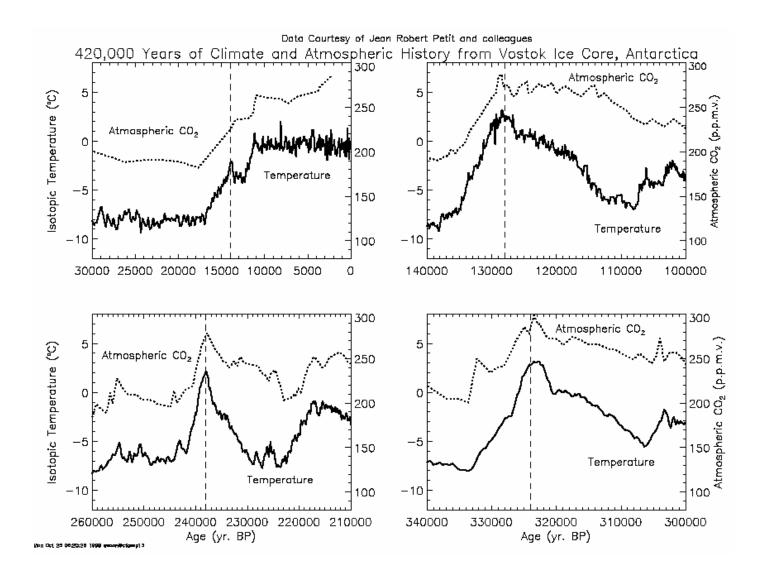
The sun drives the temperature and temperature drives CO2 NOT vice versa versa

Time period goes from left to right, i.e. present to 600,000 year ago. Top black cycle is temperature.

Bottom blue cycle is CO2. Left and right vertical axis are CO2 in parts per million (ppm)




Data shows CO2 increasing centuries after a warming trend.
Saying CO2 drives our temperature is like saying lung cancer causes cigarette cigarette smoking.



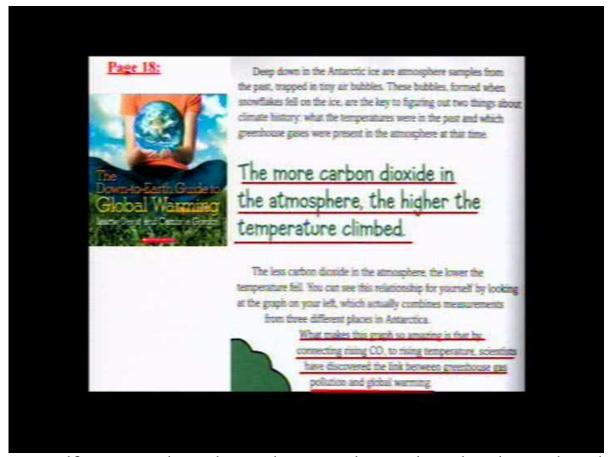
Gore/David are ignoring the conclusion of temperature leading CO₂
by the original authors of the EPICA ice-core project

"The lags of CO₂ with respect to the Antarctic temperature over glacial terminations V to VII are 800, 1600, and 2800 years, respectively, which are consistent with earlier observations during the last four glacial cycles. [trom Vostok

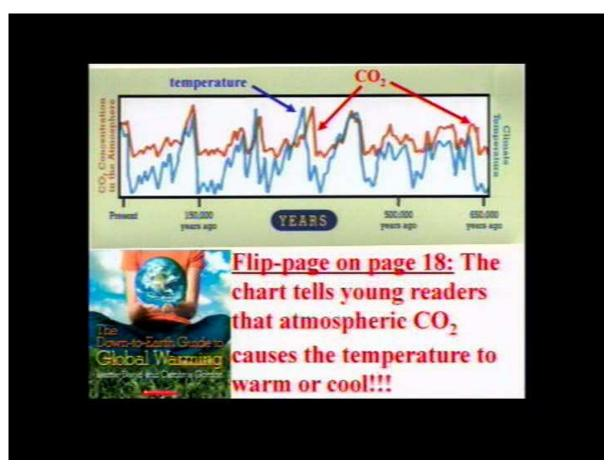
"Records!" (Siegenthaler et al.,



Al Gore has to declare there are 9 errors on his movie "An Inconvenient Truth"



A self appointed uneducated greenie has authored and introduced this lie into into the gullible green schools via a green text book publisher.



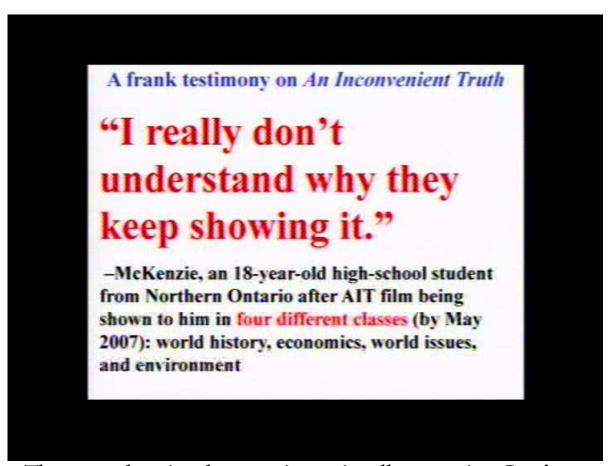
This same author above has it backwards, i.e. the increasing temperature causes a rise in CO2 not vice versa




This same green author and green publisher have mislabeled the axis of the chart

"I have reviewed the figure on page 18 of The Down-to-Earth Guide to Global Warming. It appears that the labeling of the axes has been reversed. As a result, the curve labeled 'carbon dioxide concentration' should be labeled 'climate temperature', and vice versa. However, the description of the figure in the accompanying text is accurate, and it fairly represents the current state of scientific knowledge, in terms that would be comprehensible to children 8-years of age or older." – Michael Oppenheimer (November 19, 2007)

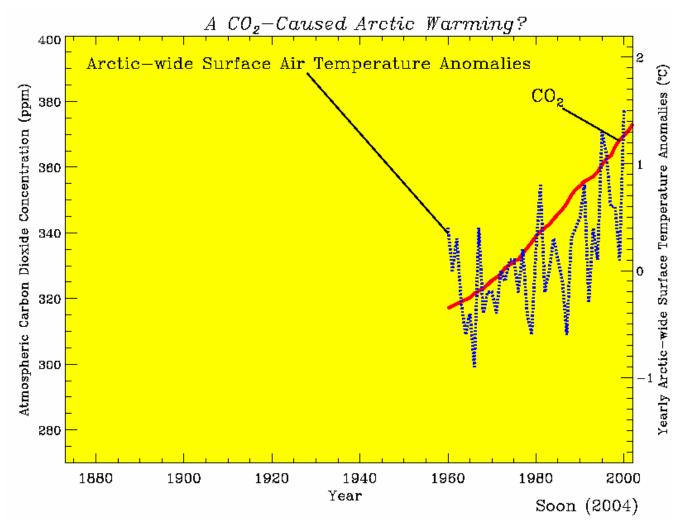
This is the statement from the publisher responding to Dr. Soon's letter regarding the green distortion.



The state educational system is continually rerunning Gore's green propaganda receives some well deserved critical feedback

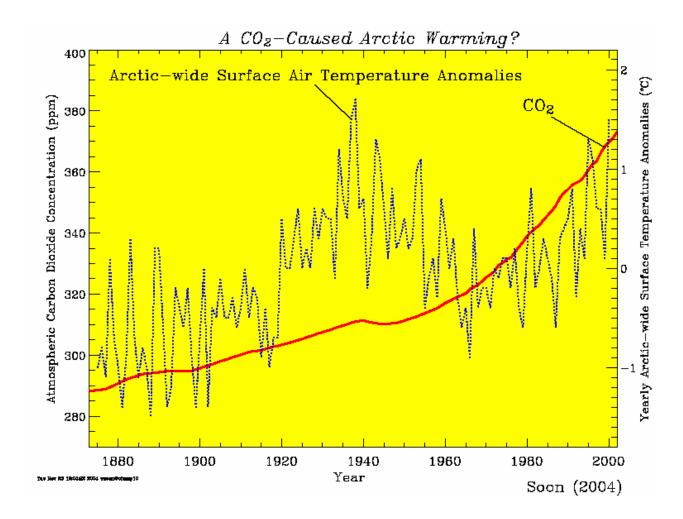


The sun drives our weather not CO2 feedback.



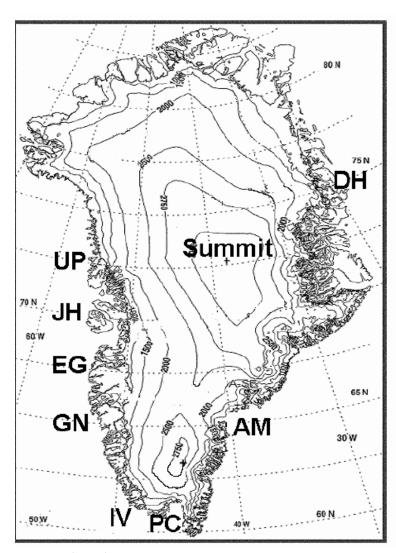
Dr. Soon uses this graph to illustrate how the green extreme want you to believe CO2 is causing temperatu temperatures to rise and the ice to melt. They also want you to believe, that as the ice melts, there is a corresponding positive feedback compounding the increase in warming.

Dr. Soon says any warming causes CO2 to rise, e.g. natural increases in solar radiation

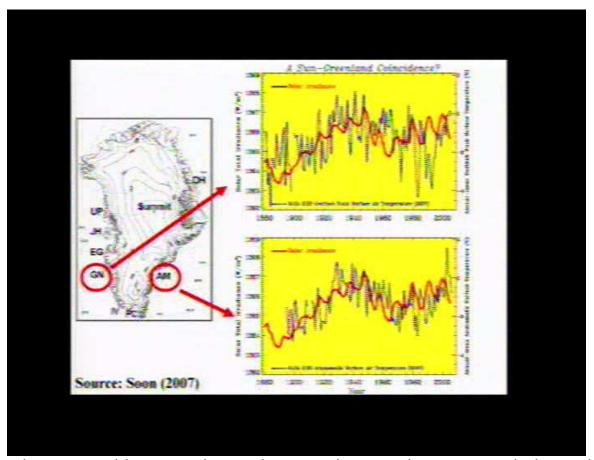


This graph shows the poor overall correlation of the hypothesis that CO2 is causing global warming which the green community want you to believe.

The hypothesis only "fits" from about 1965 and on. The theory does not fit for the time periods before. In fact fact there is relative little CO2 change with dramatic increases in temperature during 1910 to 1940 which is more of a negative correlation.



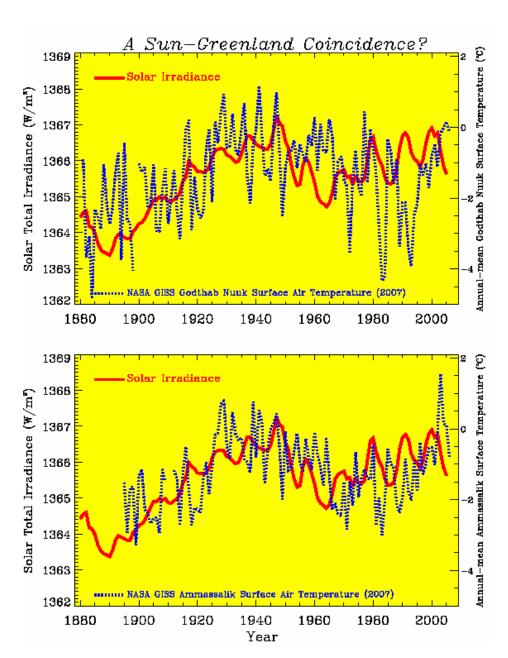
Greenland

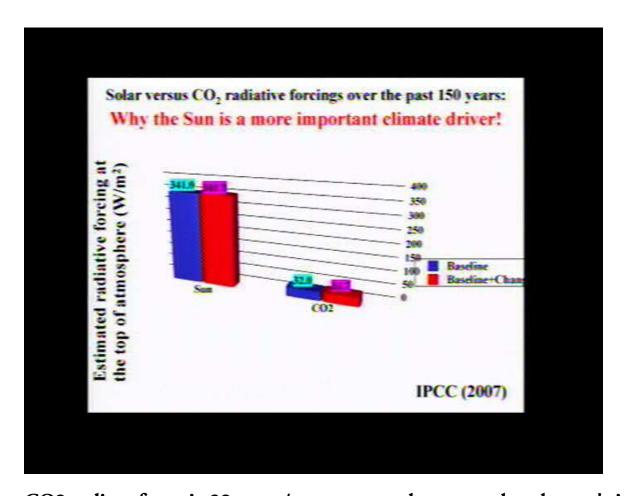


The top and bottom charts above and more clear images below, show how the sun's energy irradiance is also highly correlated to temperature over Greenland, i.e. statistically correlated with a high confidence level. The sun's level. The sun's energy irradiance in red has been overlaid on Greenland's temperature in two locations.

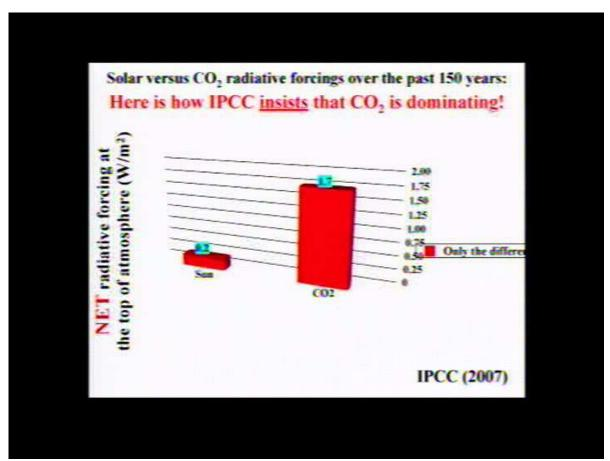
The top chart represents location GN and the bottom chart represents location location AM on Greenland.

i.e. The temperature fluctuations are highly correlated to and caused by the Sun NOT by CO2!






CO2 radiant force is 32 watts/meter squared compared to the sun's irradiative irradiative force of 341 watts/meter squared. The sun is over 10 times more powerful. All energy is driven by the sun, there is no other source of energy input into the climate system. CO2 energy cannot dominate over the sun's energy.

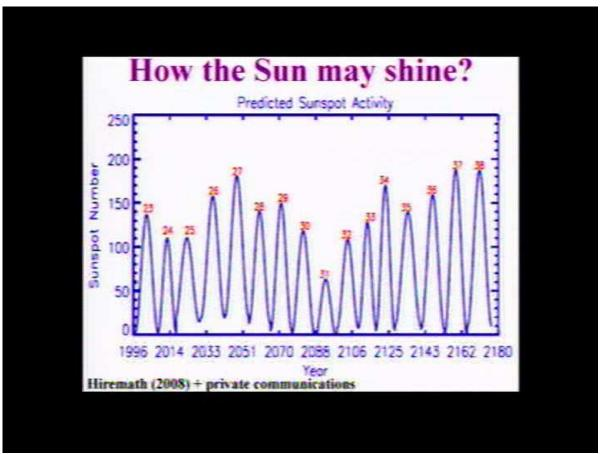


Dr. Soon's strongly disagrees with the Intergovernmental Panel on Climate Change (IPCC) representation of the sun's net energy as 0.2. He says it is at at least 1.0, i.e. the IPCC have distorted the power of the sun to exaggerate the effect of CO2.



If the physical body of Willie Soon represents CO2, he could have little to no effect upon the physical body of football star Brady representing the climate.

If "Refrigerator Perry" was the Sun, and he slammed himself into Brady representing the Climate, then you would see the climate change.

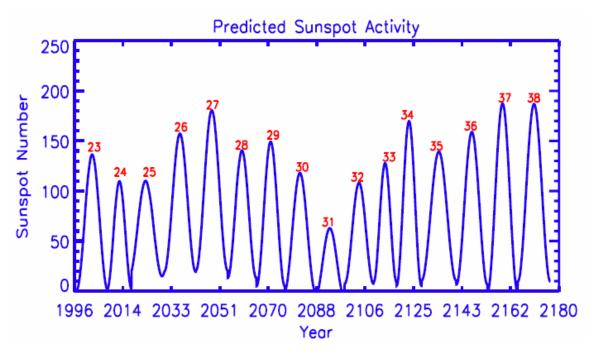



The sun determines and explains the variability of earth temperature. The IPCC says the CO2 will be worse in a 100 years.

Dr. Soon says, CO2 is not explaining the temperature variability now and it will not explain it in the future.

Using spot activity history to forecast the future is a better statistical tool to predict possible future climate outcomes

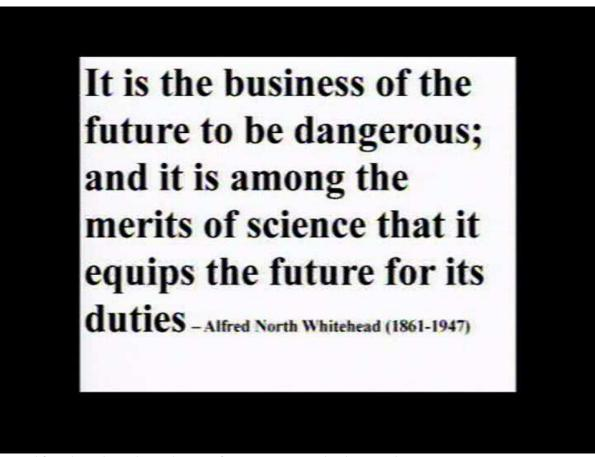
The future is still unknown and cannot be predicted with 100% confidence even based on highly correlated historical models





If you are concerned about CO2, you can now buy a box of it for 4.98 Euros, Euros,

complete with a free CO2 pump to save the planet, the polar bears, the Arctic, Al Gore, et al. See advertisement above.



Alfred Whitehead is a famous English mathematician. Dr. Soon used this quote to end his presentation, saying how important it is to make sure social and political forces will not corrupt science.

Amen to that.

You may link up at the site below to review and order the 3 DVD pack pack which includes Dr. Willie Soon's talk. All the speakers are a must hear hear and view. It is well worth the price for 5 hours of testimony regarding the rising up of the American sleeping tiger, property owners, across America.

 http://www.goodneighborlaw.com/Forum_GN/2008Forum/4-15DVDs.htm

John R. Venrick Enumclaw, Washington Retired - The Boeing Company
30 Years
Electrical Systems
Engineering Systems
Computer Systems
Resource Management Systems
B.S. Electrical Engineering - Montana State University
M.S. Applied Science - Montana State University
Major Industrial Engineering
Minor in Business Administration